24 Boosting; Nearest Neighbor Classification

ADABOOST (Yoav Freund and Robert Schapire, 1997)

AdaBoost ("adaptive boosting") is an ensemble method for classification (or regression) that

- reduces bias [compare with random forests, which use ensmbles to reduce variance];
- trains learners on weighted sample points [like bagging];
- uses different weights for each learner;
- increases weights of misclassified training points;
- gives bigger votes to more accurate learners.

Input: $n \times d$ design matrix X, vector of labels $y \in \mathbb{R}^n$ with $y_i = \pm 1$.

Ideas:

- Train T classifiers G_1, \ldots, G_T . ["T" stands for "trees"]
- Weight for training point X_i in G_t grows according to how many of G_1, \ldots, G_{t-1} misclassified it. [Moreover, if X_i is misclassified by very accurate learners, its weight grows even more.] [And, the weight shrinks every time X_i is correctly classified.]
- Train G_t to try harder to correctly classify training pts with larger weights.
- Metalearner is a linear combination of learners. For test point z, $M(z) = \sum_{t=1}^{T} \beta_t G_t(z)$. Each G_t is ± 1 , but M is continuous. Return sign of M(z).
- [Remember that in the previous lecture on ensemble methods, I talked briefly about how to assign different weights to training points. It varies for different learning algorithms. For example, in regression we usually modify the risk function by multiplying each point's loss function by its weight. In a soft-margin support vector machine, we modify the objective function by multiplying each point's slack by its weight.]

[Boosting works with most learning algorithms, but it was originally developed for decision trees, and boosted decision trees are very popular and successful. To weight points in decision trees, we use a weighted entropy where instead of computing the proportion of points in each class, we compute the proportion of weight in each class.]

In iteration T, what classifier G_T and coefficient β_T should we choose? Pick a loss fn L(prediction, label).

Find
$$G_T & \beta_T$$
 that minimize
Risk = $\frac{1}{n} \sum_{i=1}^n L(M(X_i), y_i), \qquad M(X_i) = \sum_{t=1}^T \beta_t G_t(X_i).$

AdaBoost metalearner uses exponential loss function

$$L(\rho,\ell) = e^{-\rho\ell} = \left\{ \begin{array}{ll} e^{-\rho} & \ell = +1 \\ e^{\rho} & \ell = -1 \end{array} \right.$$

[This loss function is for the metalearner only. We will discover later that the ideal cost function for each individual learner G_t is just the total weight of the misclassified points. In practice, our individual learners are often classification algorithms like decision trees that don't explicitly try to minimize any loss function at all. Even when the practice doesn't match the theory, boosting still usually works quite well.] Important: label ℓ is binary, G_t is binary, but $\rho = M(X_i)$ is continuous!

[The exponential loss function has the advantage that it pushes hard against badly misclassified points. So it's usually better than the squared error loss function for classification in a metalearner. It's similar to why in neural networks we often prefer the cross-entropy loss function to the squared error.]

$$n \cdot \text{Risk} = \sum_{i=1}^{n} L(M(X_{i}), y_{i}) = \sum_{i=1}^{n} e^{-y_{i}M(X_{i})}$$

$$= \sum_{i=1}^{n} \exp\left(-y_{i} \sum_{t=1}^{T} \beta_{t}G_{t}(X_{i})\right) = \sum_{i=1}^{n} \prod_{t=1}^{T} e^{-\beta_{t}y_{i}G_{t}(X_{i})} \iff \frac{y_{i}G_{t}(X_{i}) = \pm 1}{-1 \to G_{t} \text{ misclassifies } X_{i}}$$

$$= \sum_{i=1}^{n} w_{i}^{(T)} e^{-\beta_{T}y_{i}G_{T}(X_{i})}, \text{ where } w_{i}^{(T)} = \prod_{t=1}^{T-1} e^{-\beta_{t}y_{i}G_{t}(X_{i})}$$

$$= e^{-\beta_{T}} \sum_{y_{i}=G_{T}(X_{i})} w_{i}^{(T)} + e^{\beta_{T}} \sum_{y_{i}\neq G_{T}(X_{i})} w_{i}^{(T)} \text{ [correctly classified and misclassified]}$$

$$= e^{-\beta_{T}} \sum_{i=1}^{n} w_{i}^{(T)} + (e^{\beta_{T}} - e^{-\beta_{T}}) \sum_{y_{i}\neq G_{T}(X_{i})} w_{i}^{(T)}.$$

What G_T minimizes the risk? The learner that minimizes the sum of $w_i^{(T)}$ over all misclassified pts X_i !

[This is interesting. By manipulating the formula for the risk, we've discovered what weight we should assign to each training point. To minimize the risk, we should find the classifier that minimizes the sum of the weights $w_i^{(T)}$, as specified above, over the misclassified points. It's a complicated function, but we can compute it. A useful observation is that each learner's weights are related to the previous learner's weights:]

Recursive definition of weights:

$$w_i^{(T+1)} = w_i^{(T)} e^{-\beta_T y_i G_T(X_i)} = \begin{cases} w_i^{(T)} e^{-\beta_T} & y_i = G_T(X_i), \\ w_i^{(T)} e^{\beta_T} & y_i \neq G_T(X_i). \end{cases}$$

[This recursive formulation is a nice benefit of choosing the exponential loss function. Notice that a weight shrinks if the point was classified correctly by learner T, and grows if the point was misclassified.] [Now, you might wonder if we should just pick a learner that classifies all the training points correctly. But that's not always possible. If we're using a linear classifier on data that's not linearly separable, some points must be classified wrongly. Moreover, it's NP-hard to find the optimal linear classifier, so in practice G_T will be an approximate best learner, not the true minimizer of training error. But that's okay.]

[You might ask, if we use decision trees, can't we get zero training error? Usually we can. But interestingly, boosting is usually used with short, imperfect decision trees instead of tall, pure decision trees, for reasons I'll explain later.]

[Now, let's derive the optimal value of β_T .]

To choose β_T , set $\frac{d}{d\beta_T}$ Risk = 0.

$$0 = -e^{-\beta_T} \sum_{i=1}^n w_i^{(T)} + (e^{\beta_T} + e^{-\beta_T}) \sum_{y_i \neq G_T(X_i)} w_i^{(T)}; \quad \text{[now divide both sides by the first term]}$$
$$0 = -1 + (e^{2\beta_T} + 1) \operatorname{err}_T, \quad \text{where } \operatorname{err}_T = \frac{\sum_{y_i \neq G_T(X_i)} w_i^{(T)}}{\sum_{i=1}^n w_i^{(T)}}; \quad \Leftarrow G_T \text{'s weighted error rate}$$
$$\beta_T = \frac{1}{2} \ln \left(\frac{1 - \operatorname{err}_T}{\operatorname{err}_T} \right).$$

[So now we have derived the optimal metalearner!]

- If $\operatorname{err}_T = 0$, $\beta_T = \infty$. [So a perfect learner gets an infinite vote.]

- If $err_T = 1/2$, $\beta_T = 0$. [So a learner with 50% weighted training error gets no vote at all.]

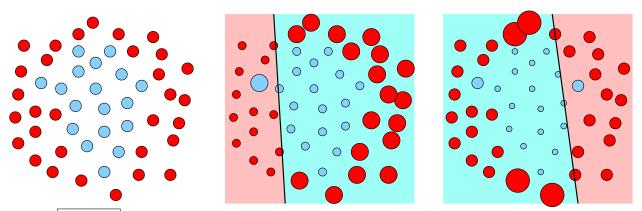
[More accurate learners get bigger votes in the metalearner. Interestingly, a learner with training error worse than 50% gets a negative vote. A learner with 60% error is just as useful as a learner with 40% error; the metalearner just reverses the signs of its votes.]

[Now we can state the AdaBoost algorithm.]

AdaBoost alg:

- 1. Initialize weights $w_i \leftarrow \frac{1}{n}, \forall i \in [1, n]$.
- 2. for $t \leftarrow 1$ to T
 - a. Train G_t with weights w_i .
 - b. Compute weighted error rate err $\leftarrow \frac{\sum_{\text{misclassified } w_i}}{\sum_{\text{all } w_i}}$; coefficient $\beta_t \leftarrow \frac{1}{2} \ln\left(\frac{1 \text{err}}{\text{err}}\right)$. c. Reweight pts: $w_i \leftarrow w_i \cdot \begin{cases} e^{\beta_t}, & G_t \text{ misclassifies } X_i \\ e^{-\beta_t}, & \text{otherwise} \end{cases} = w_i \cdot \begin{cases} \sqrt{\frac{1 - \text{err}}{\text{err}}}, \\ \sqrt{\frac{1 - \text{err}}{\text{err}}}. \end{cases}$

3. return metalearner $h(z) = \operatorname{sign}\left(\sum_{t=1}^{T} \beta_t G_t(z)\right)$.



boost.pdf [At left, all the training points have equal weight. After choosing a first linear classifier, we increase the weights of the misclassified points and decrease the weights of the correctly classified points (center). We train a second classifier with these weighted points, then again adjust the weights of the points according to whether they are misclassified by the second classifier.]

Why boost decision trees? [As opposed to other learning algorithms?] Why short trees?

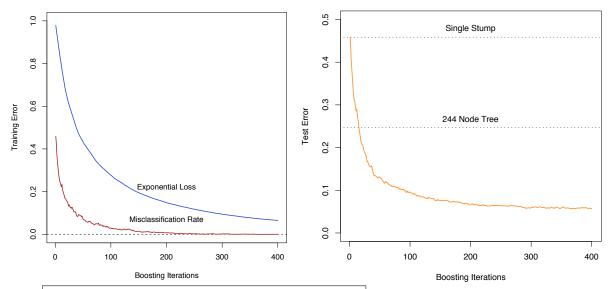
- Boosting reduces bias reliably, but not always variance. AdaBoost trees are impure to reduce overfitting. [Recall again that random forests use ensembles to reduce variance, but AdaBoost uses them to reduce bias. The AdaBoost variance is more complicated: it often decreases at first, because successive trees focus on different features, but often it later increases. Sometimes boosting overfits after many iterations, and sometimes it doesn't; it's hard to predict when it will and when it won't.]
- Fast. [We're training many learners, and running many learners at classification time too. Short decision trees that only look at a few features are very fast at both training and testing.]
- No hyperparameter search needed. [Unlike SVMs, neural nets, etc.] [UC Berkeley's Leo Breiman called AdaBoost with decision trees "the best off-the-shelf classifier in the world."]
- Easy to make a tree beat 45% training error [or some other threshold] consistently.

- AdaBoost + short trees is a form of subset selection.
- [Features that don't improve the metalearner's predictive power enough aren't used at all. This helps reduce overfitting and running time, especially if there are a lot of irrelevant features.]
- Linear decision boundaries don't boost well.

[It takes a lot of boosting to make linear classifiers model really nonlinear decision boundaries well, so SVMs aren't a great choice. Recall from Discussion Section 9 that ensembles of depth-one stumps are an even worse choice, because they can't even do XOR. Methods with nonlinear decision boundaries benefit more from boosting, because they allow boosting to reduce the bias faster much. Even depth-two decision trees boost substantially better than depth-one decision trees.]

More about AdaBoost:

- Posterior prob. can be approximated: $P(Y = 1|x) \approx 1/(1 + e^{-2M(x)})$.
- Exponential loss is vulnerable to outliers; for corrupted data, use other loss.
 [Loss functions have been derived for dealing with outliers. Unfortunately, they have more complicated weight computations.]
- If every learner beats error μ for $\mu < 50\%$, metalearner training error will eventually be zero. [You will prove this in Homework 7.]
- [The AdaBoost paper and its authors, Freund and Schapire, won the 2003 Gödel Prize, a prize for outstanding papers in theoretical computer science.]



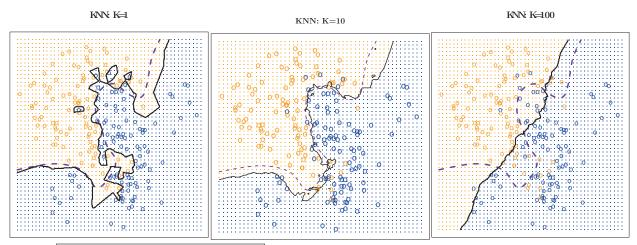
trainboost.pdf, testboost.pdf (ESL, Figures 10.2, 10.3) [Training and testing errors for AdaBoost with stumps, depth-one decision trees that make only one decision each. At left, observe that the training error eventually drops to zero, and even after that the average loss (which is continuous, not binary) continues to decay exponentially. At right, the test error drops to 5.8% after 400 iterations, even though each learner has an error rate of about 46%. AdaBoost with more than 25 stumps outperforms a single 244-node decision tree. In this example no overfitting is observed, but there are other datasets for which overfitting is a problem.]

NEAREST NEIGHBOR CLASSIFICATION

[I saved the simplest classifier for the end of the semester.]

Idea: Given query point q, find the k training pts nearest q.Distance metric of your choice.Regression: Return average label of the k pts.Classification: Return class with the most votes from the k pts OR return histogram of class probabilities.

[The histogram of class probabilities tries to estimate the posterior probabilities of the classes. Obviously, the histogram has limited precision. If k = 3, then the only probabilities you'll ever return are 0, 1/3, 2/3, or 1. You can improve the precision by making k larger, but you might underfit. The histogram works best when you have a huge amount of data.]



allnn.pdf (ISL, Figures 2.15, 2.16) [Examples of 1-NN, 10-NN, and 100-NN. A larger k smooths out the boundary. In this example, the 1-NN classifier is badly overfitting the data, and the 100-NN classifier is badly underfitting. The 10-NN classifier does well: it's reasonably close to the Bayes decision boundary (purple). Generally, the ideal k depends on how dense your data is. As your data gets denser, the best k increases.]

[There are theorems showing that if you have a lot of data, nearest neighbors can work quite well.]

Theorem (Cover & Hart, 1967):

As $n \to \infty$, the 1-NN error rate is $\langle 2B - B^2 \rangle$ where B = Bayes risk. if only 2 classes, $\leq 2B - 2B^2$

[There are a few technical requirements of this theorem. The most important is that the training points and the test points all have to be drawn independently from the same probability distribution—just like in our last lecture, on learning theory. Here, we are using the 0-1 loss to define the Bayes risk; so the Bayes risk is the smallest possible error rate over that distribution. The theorem applies to any separable metric space, so it's not just for the Euclidean metric.]

[By the way, this Cover is the same Thomas Cover who proved Cover's Theorem from the last lecture. He was a professor in Electrical Engineering and Statistics at Stanford until his death in 2012, and these are the first and third journal articles he published.]

Theorem (Fix & Hodges, 1951): As $n \to \infty$, $k \to \infty$, $k/n \to 0$, k-NN error rate converges to B. [Which means Bayes optimal.]